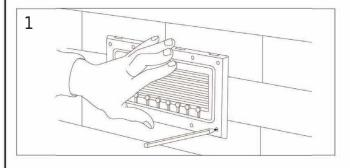
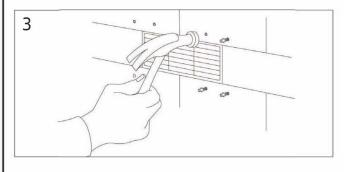
Fitting Instructions

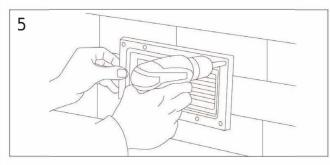
Air Brick Protector

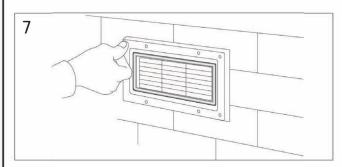
Tools and fixings required:

Drill. Masonry drill bit. Spirit level. High adhesive exterior silicone sealant. 8no. masonry wall plugs. 8no. screws.











To install the cover:

Position over the frame with the tabs pointing upwards and snap together top and bottom.

To remove the cover:

Release the tabs and lift away from the frame.

